
VAISALA

Vaisala Differential Pressure Transmitter PDT101



Vaisala Differential Pressure Transmitter PDT101 with current output (black) and voltage output (green).

Features

- Easy mounting on wall, DIN rail or panel
- 2 pressure ranges (Pa and in H₂O)
- Accessible zero and span adjustment potentiometers
- ¼" brass tubing connections
- LED status indicator
- Specially designed for critical and regulated environments
- Euro style detachable connector
- NIST traceable (certificate included)

Operating Environment

Vaisala Differential Pressure
Transmitter PDT101 is designed
especially for demanding life science
and high technology cleanroom
applications. The PDT101 transmitter
is ideal for incorporating into
the Vaisala Veriteq Continuous
Monitoring System to measure and
monitor the critical environmental
parameters as required in regulated
environments.

Performance

The PDT101 offers high accuracy, sensitivity and stability with accuracy 0.40% of span providing a highly reliable and repeatable measurement. The sensor uses a micro-machined, ultra-thin silicon diaphragm which provides inherent sensor repeatability and stability. The sensor enables precise measurement and control in high performance

cleanrooms. The PDT101 transmitter is available with voltage output (3-wire) or current output (2-wire).

Zero and span adjustment screws are available on every PDT101 model. Both adjustments are accessible from the front of the unit.

Applications

The PDT101 is suitable for high performance cleanroom environments in the life science, semiconductor and electronics industries. As part of a continuous monitoring system, it is highly suitable for regulated environments where continuous, documented and redundant data is a requirement to meet FDA regulations. The compact design is well suited for mounting in a cleanroom or in the adjacent corridor with LED indicator lights for quick and easy power status spotcheck.

Technical Data

Performance	
Measurement ranges (bidirectional) ±60 Pa
	±0.25 in H ₂ O
Overpressure	_
proof pressure	1.0 bar
burst pressure	1.7 bar
static pressure	1.7 bar
Pressure type differential,	gauge, vacuum and compound
Accuracy (incl. non-linearity, hyster	esis, repeatability
and zero/span calibration settings)	0.4 % span
Long-term stability	≤0.5 % span/yeai
Response time (10 90 %)	250 ms
Warm-up time	15 s
Compensated temperature range	+2 +54 °C
	(+35.6 +129.2 °F)
Temperature dependence	±0.54 % / 10 K
	(reference 20 °C (68 °F))
Mounting position	
error (zero adjustable)	≤1 %/g (calibration in vertical
	position is standard)
Adjustments (front accessible)	
zero	±5 % span
span	±3 % span

Operating Environment

-18 ... +70 °C (-0.4 ... +158 °F) Operating temperature Storage temperature -40 ... +82 °C (-40 ... +179.6 °F)

Electromagnetic compatibility (EN 61326-1),

basic immunity test requirements

Note: If used in an electromagnetic field of 3 V/m, with narrow frequency area of 80- 120 Mhz, it is possible that the current output of PDT101 can deviate max. 0.8%(with accuracy specified 0.4%)

Inputs and Outputs

Process connection 1/4" barbed fittings Output signal 2-wire 4 ... 20 mA 0 ... 5 VDC (user selectable 0 ... 10 VDC) 3-wire Operating voltage

2-wire output 4 ... 20 mA 12 ... 36 VDC 11.5 ... 36 VDC 3-wire output 0 ... 5 VDC 3-wire output 0 ... 10 VDC 14 ... 36 VDC or 24 VAC

Max. loop resistance

for 4 ... 20 mA ≤ (Supply voltage - 12V)/0.022 A Supply current max. 20 mA for 4 ... 20 mA output signal Optical process diagnostics LED visual indicator Electrical connection Euro style pluggable terminal block

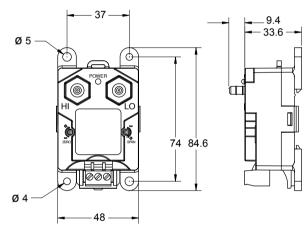
accepts 12...26 AWG wire

Mechanics

Medium (measured gas)	clean and dry air, non-conducting
, ,	and non-corrosive gases
Material	3
process connection	brass
sensor element	silicon, aluminium, glass
case	NEMA type 1 fire-retardant ABS 1
	(meets UL94-5VA)
Mounting	threaded fastener for wall mounting
3	or DIN rail type EN50022
Housing classification	IP40
Weight	0.07 kg

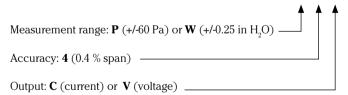
Dimensions

Dimensions in mm



Order Information for PDT101

PDT101 - XXX





Please contact us at www.vaisala.com/requestinfo

 $(0.13 \text{ up to } 3.31 \text{ mm}^2)$



Ref. B211082EN-C @Vaisala 2012 This material is subject to copyright protection, with all copyrights retained by Vaisala and its individual partners. All rights reserved. Any logos and/or product names are trademarks of Vaisala or its individual partners. The reproduction, transfer, distribution or storage of information contained in this brochure in any form without the prior written consent of Vaisala is strictly prohibited, All specifications — technical included — are subject